MOEN®

DESCRIPTION

- · Metal construction with varoius finishes idenditfied by suffix
- · Shower Only kits include showerhead, arm, flange
- · Tub/shower kits include showerhead, arm, flange and diverter spout

OPERATION

- Handle operates counterclockwise through 150° arc with off at 6 o'clock and maximum hot at the 1 o'clock position. Shut off in clockwise direction
- Adjustable temperature limit stop to control maximum hot water temperature
- Pressure balancing mechanism maintains selected discharge temperature to +/ 3.6°F (+/-2°C)

FLOW

• EP suffix models contain a showerhead limited to 1.75 gpm (6.6 L/min)

CARTRIDGE

- · 1212 Ceramic Disk Temperature Control Cartridge
- · Non-metallic/non-ferrous and plastic material
- · Accommodates back to back installations

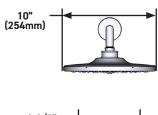
STANDARDS

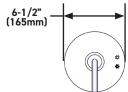
- Third party certified to ASME A112.18.1/CSA B-125-1, ASSE 1016/ASME A112.1016/CSA B.125.16 and all applicable requirements reference therein
- Moen's M-CORE™ pressure balance system is capable of meeting the pressure and temperature variation requirements of ASSE 1016/ASME A112.1016/CSA B125.16 when tested as low as 1.3 gpm (4.9 L/min)
- \cdot EP suffix models are third party certified to EPA WaterSense®
- · ADA compliant for lever handle

WARRANTY

• Lifetime limited warranty against material or manufacturing defects to the original homeowner

10 year limited warranty when used in a multifamily installation 5 year limited warranty when used in a commercial installation Visit www.moen.com/support for complete details and limitations

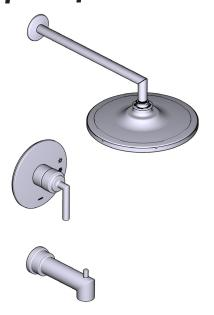






CRITICAL DIMENSIONS DO NOT SCALE

Specifications



Arris™ M-CORE™ 2-Series

Single-Handle Tub/Shower Trim

MODELS: UTS22003EP Series - Tub/Shower Trim
UTS22002EP Series - Shower Trim
UTS22001 Series - Valve Trim

NOTE:

Valves: U130 Series and U140 Series

